DISCLAIMER
This report has been prepared by FirstRand Bank Limited, acting through Rand Merchant Bank ("RMB"), which is an authorised Financial Services Provider.
The information contained in this report is confidential and intended solely for the intended recipient. This report may contain information proprietary to RMB and accordingly may not be reproduced, acted upon or disseminated in whole or in part without RMB's prior written consent. By receiving this report the recipient undertakes to keep the information contained in the report confidential and not to do any act or allow same to be done on his behalf which is in breach of the abovementioned prohibition.

Any liability of whatsoever nature and howsoever arising on the part of RMB, its directors, officers, employees and agents relating to the contents of this report is hereby expressly disclaimed.



Anina.vanAswegen@rmb.co.za +27-11-282-8004

iNkotha Investments

Monthly Report as at 31 March 2016

Notes Issued

Program Limit 10 ZAR billion Issue Price 1,324 ZAR million Issue Price Total notes outstanding

1,324 ZAR million Outstanding Principal Amount

5 years and 1 day Maximum tenor allowed Maximum tenor outstanding 5 years and 1 day

Average tenor 1 day (based on Original Principal Amount) 1,000 ZAR million Outstanding Principal Amount Largest maturity

Conditions preventing issuance No (Yes/No)

Assets(including rated assets but excluding permitted investments)

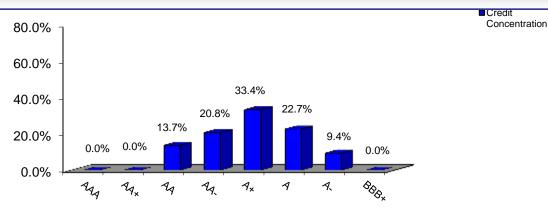
Maximum maturity 1.0 day

Average maturity 1.0 day (based on accreted value)

Largest % of any obligor 31%

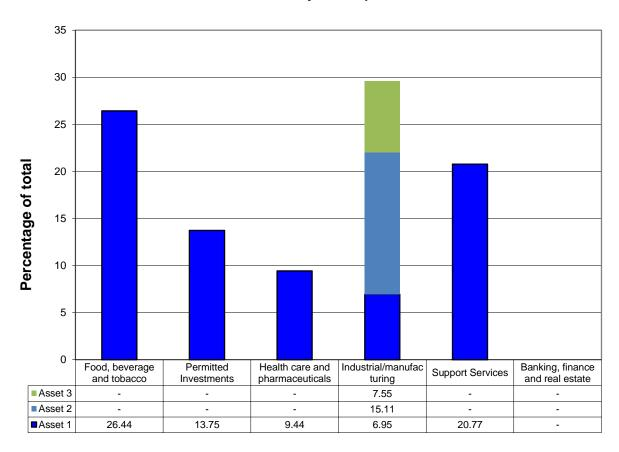
Book value - Rated Assets 1,142.0 ZAR million Book value - Permitted Investments 182.0 ZAR million Program Wind Down Event No (Yes/no)

Asset Concentrations (including permitted investments)



Asset Exposures (based on accreted values and including permitted investments)

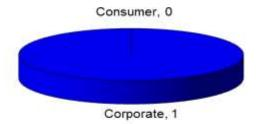
Industry make up of Portfolio



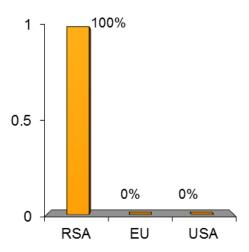
Exposures by Borrower (excluding permitted investments)

Name	Amount
Aspen Pharmacare Holdings Ltd	125,000,000
Barloworld Linited	100,000,000
Bidvest Group	275,000,000
Imperial Holdings Limited	92,000,000
Nampak Products Limited	200,000,000
Tiger Brands Limited	350,000,000

Asset Type

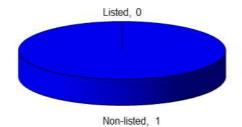


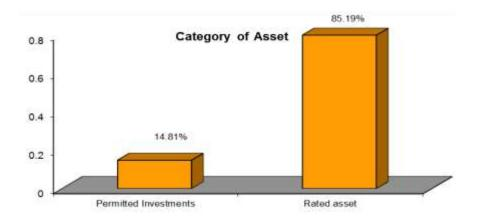
Country of Origination



Asset Category

Asset Listing Status





Other

Liquidity facility providers

Minimum Liquidity Commitment Not Applicable

Credit Enhancement Not Applicable

Placement agents RMB Money Market

Make Whole Facility Not Applicable

Hedge counterparties Not Applicable

Simple Obligor Concentration Test: not to exceed 33% of rated assets

The largest obligor concentration is 31%

Deal Specific News

Weighted average implied long term credit quality of the portfolio: A+ (RSA)

Weighted average implied short term credit quality of the portfolio: A1 (RSA)

Rating of notes in issue: A1 (RSA)